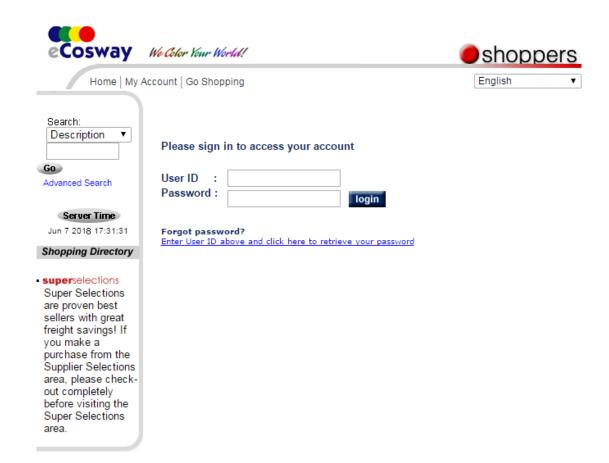
eCosway eRC Transfer Guideline

1. Enter your member ID and password to log in to your Online Office.

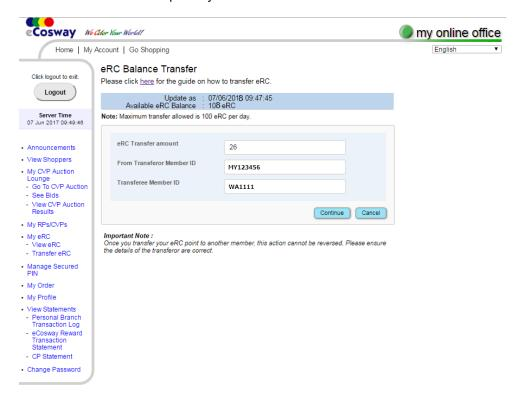


After logging in to your Online Office, please click on the "Transfer eRC" tab under "My eRC" category at the side menu bar.

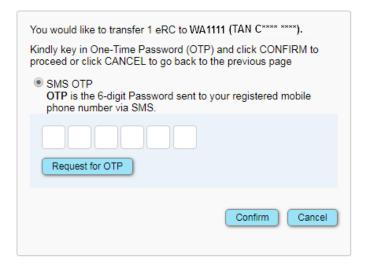
Please note that One Time Password (OTP) is required for all eRC Transfers. Hence, please make sure your registered mobile phone is accurate in order to receive the One Time Password (OTP).



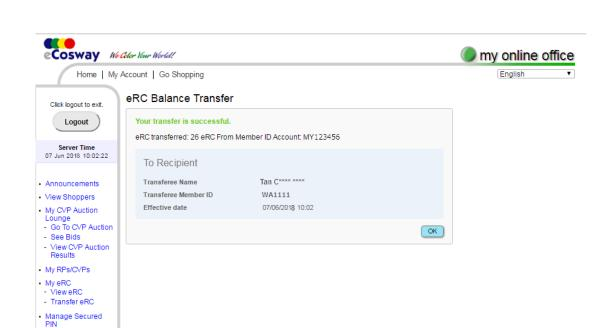
3. You may key in the eRC amount you wish to transfer at the "eRC Transfer amount" field and the member ID account you wish to transfer to at the "Transferee Member ID" field. The transferee Member ID's status must be "Active" and you can only transfer eRC from a Cosway membership to an eCosway IBO/VIP Shopper and vice versa if they hold both Cosway and eCosway memberships with the same Identification Number. You are only allowed to transfer a maximum of 100 eRCs per day.



4. To proceed with the eRC transfer, members have to key in One Time Password (OTP). Members will receive this OTP via SMS on their registered phone number once they have clicked the "Request for OTP" button.



5. You will see the instant notification below when your eRC transfer is successful.



View our Privacy Policy / Terms of Use / Advertising & Anti-Spam Policy / Contact Details / About Us

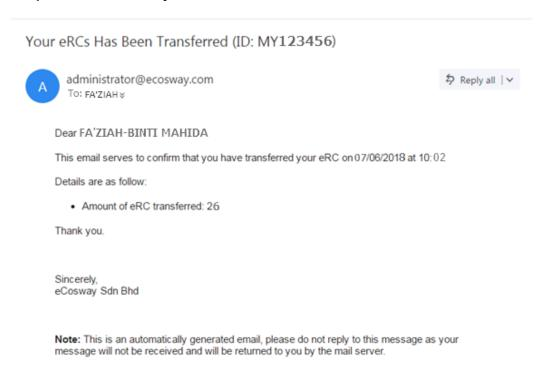
My Order
 My Profile

 View Statements
 Personal Branch Transaction Log
 eCosway Reward Transaction Statement

- CP Statement
- Change Password

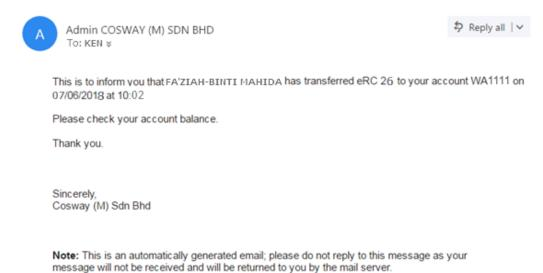
© 2001- 2017 eCosway.com Sdn Bhd (509213-A). All Rights Reserved Worldwide. The eCosway logo is a trademark of eCosway.com Sdn Bhd (509213-A). 6. At the same time, both transferor and transferee will receive a confirmation email.

Sample email received by Transferor



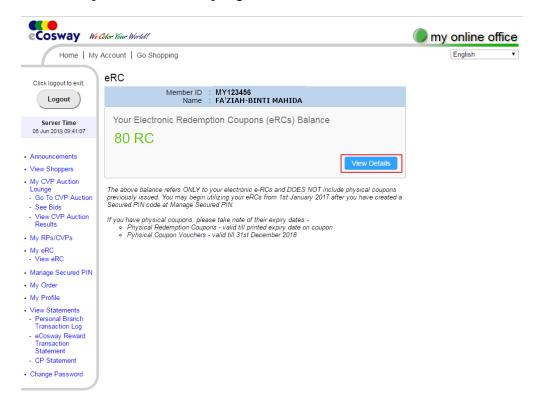
Sample email received by Transferee

3rd Party Transfer of eRCs

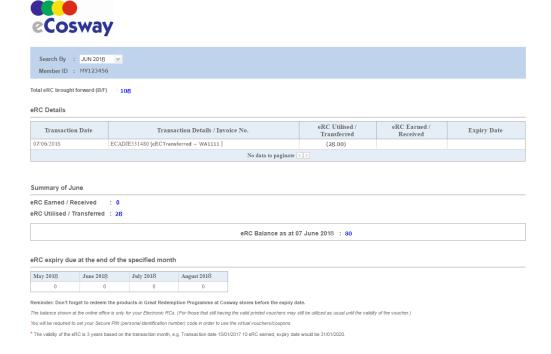


7. You may check your eRC balance by clicking "View eRC" tab under "My eRC" category at the side menu bar. You can view the eRC activity by clicking the "View Details" button.

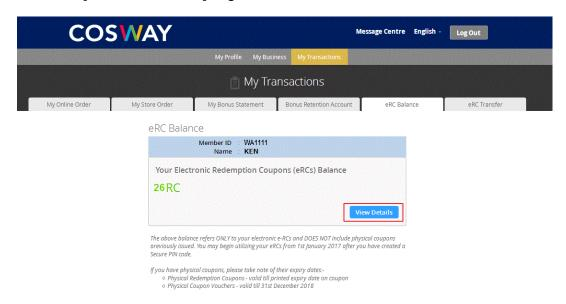
Transferor [View eRC Balance] Page



Transferor [View eRC Details] Page



Transferee [View eRC Balance] Page



Transferee [View eRC Details] Page



